



Add the coins to find the sum. Write numbers under the coins as you count. Circle the sum.






© Age of Learning, Inc. All rights reserved. Do not remove or alter this legal notice. This ABCmouse.com printable may be reproduced for home or educational, noncommercial purposes only.





© Age of Learning, Inc. All rights reserved. Do not remove or alter this legal notice. This ABCmouse.com printable may be reproduced for home or educational, noncommercial purposes only.

Coins Coloring piggy bank



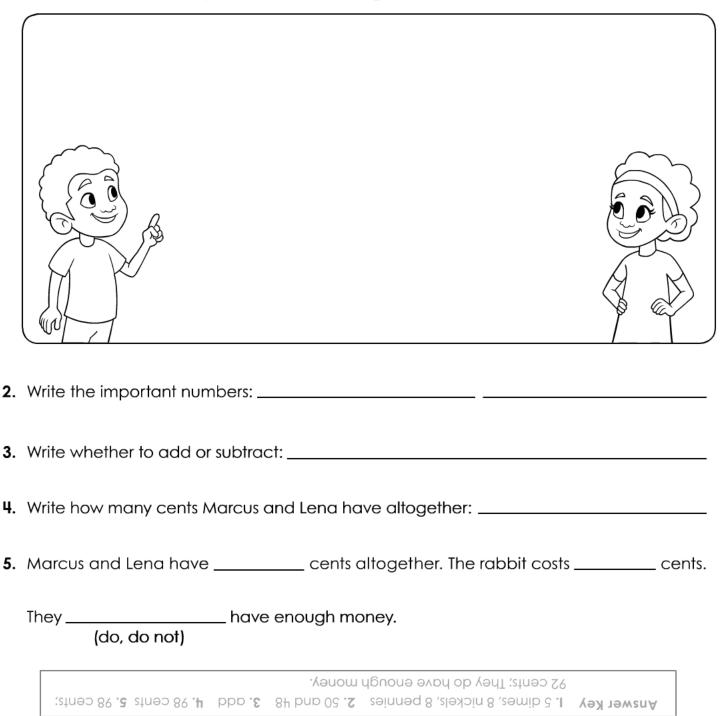
ABCmouse.com®

© Age of Learning, Inc. All rights reserved. Do not remove or alter this legal notice. This ABCmouse.com printable may be reproduced for home or educational, noncommercial purposes only.

Read the story problem. Use the steps below to solve the problem.

Marcus and Lena want to buy a rabbit to use in their magic show. The rabbit costs 92 cents. Marcus has 2 dimes, 5 nickels, and 3 pennies. Lena has 3 dimes, 3 nickels, and 5 pennies. Do they have enough money together to buy it?

I. Show how much money the children have together.



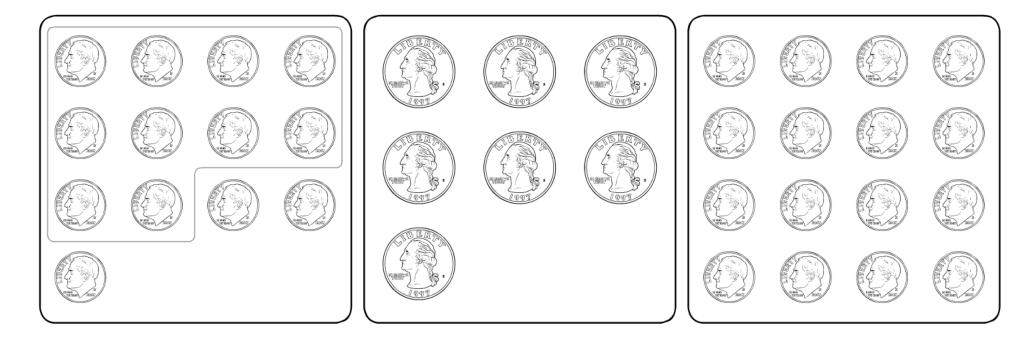



© Age of Learning, Inc. All rights reserved. Do not remove or alter this legal notice. This ABCmouse.com printable may be reproduced for home or educational, noncommercial purposes only.

Name _____

Math counting money

Look at the coins. Circle the coins that make \$I. Then, add up the rest of the coins. Write the amount on the line. The first one is done for you.





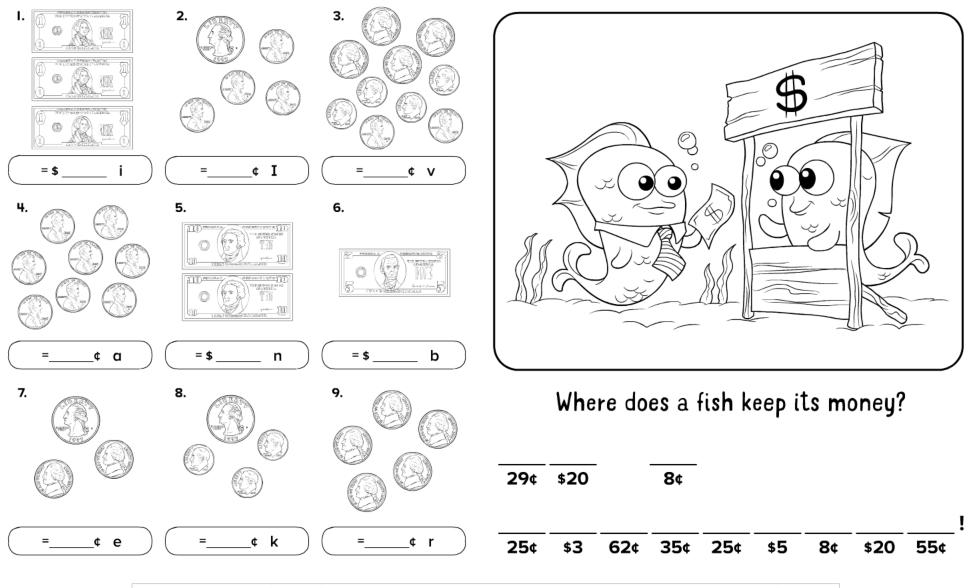
Answer Key: 1.\$1.30 2.\$1.75 3.\$1.60

© Age of Learning, Inc. All rights reserved. Do not remove or alter this legal notice. This ABCmouse.com printable may be reproduced for home or educational, noncommercial purposes only.



Name _____

Write the total value of each set of coins or bills in the blanks. Then write each letter above an answer at the bottom of the page. Read the riddle and solve!

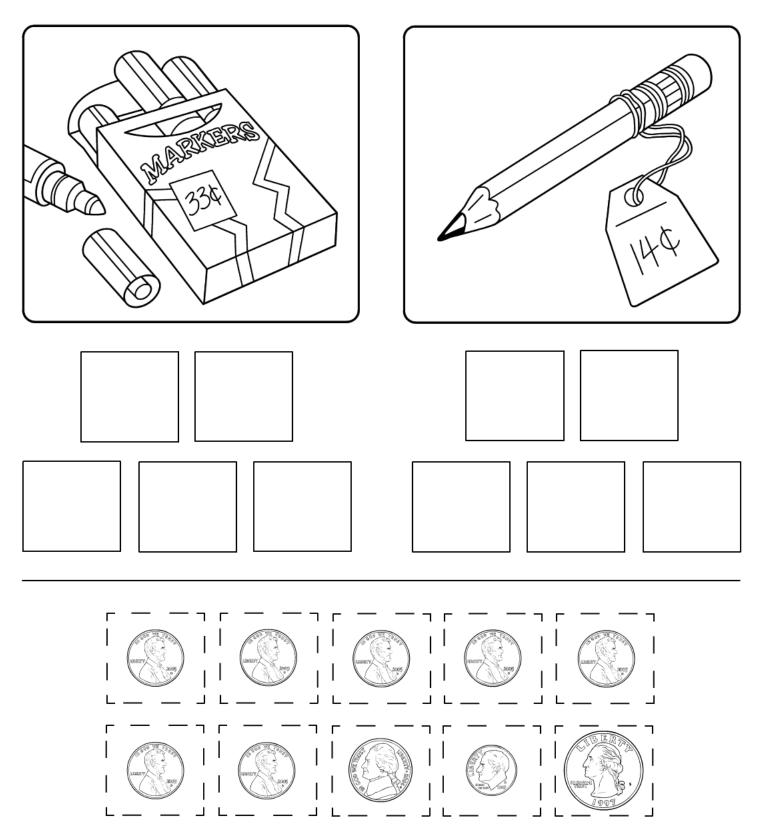


Answer Key 1. \$3 2. 29¢ 3. 62¢ 4. 8¢ 5. \$2. 6 \$5 7. 35¢ 8. 55¢ 9. 25¢ 9. 25¢ 9. 25¢ 10 a riverbank!

© Age of Learning, Inc. All rights reserved. Do not remove or alter this legal notice. This ABCmouse.com printable may be reproduced for home or educational, noncommercial purposes only.



Cut out the coins. Glue the correct amount of coins under each sum of money.





© Age of Learning, Inc. All rights reserved. Do not remove or alter this legal notice. This ABCmouse.com printable may be reproduced for home or educational, noncommercial purposes only.

Coins



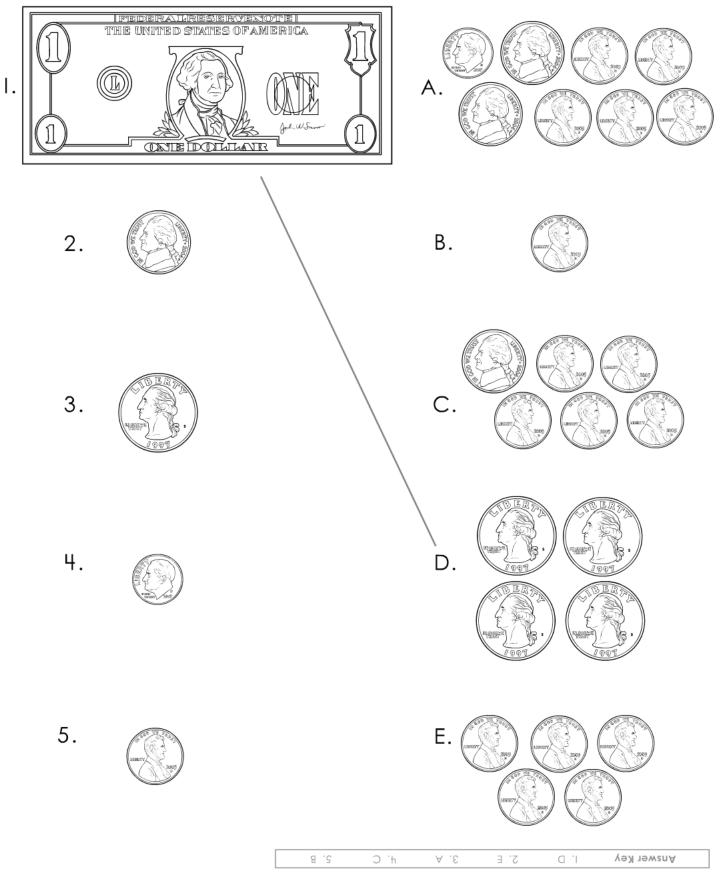
When cutting the dashed lines on this printable, be sure that your child is using safety scissors designed for young children and little hands. These scissors have round tips and blunt blades so that they will cut paper, but not fingers or other objects.





© Age of Learning, Inc. All rights reserved. Do not remove or alter this legal notice. This ABCmouse.com printable may be reproduced for home or educational, noncommercial purposes only.

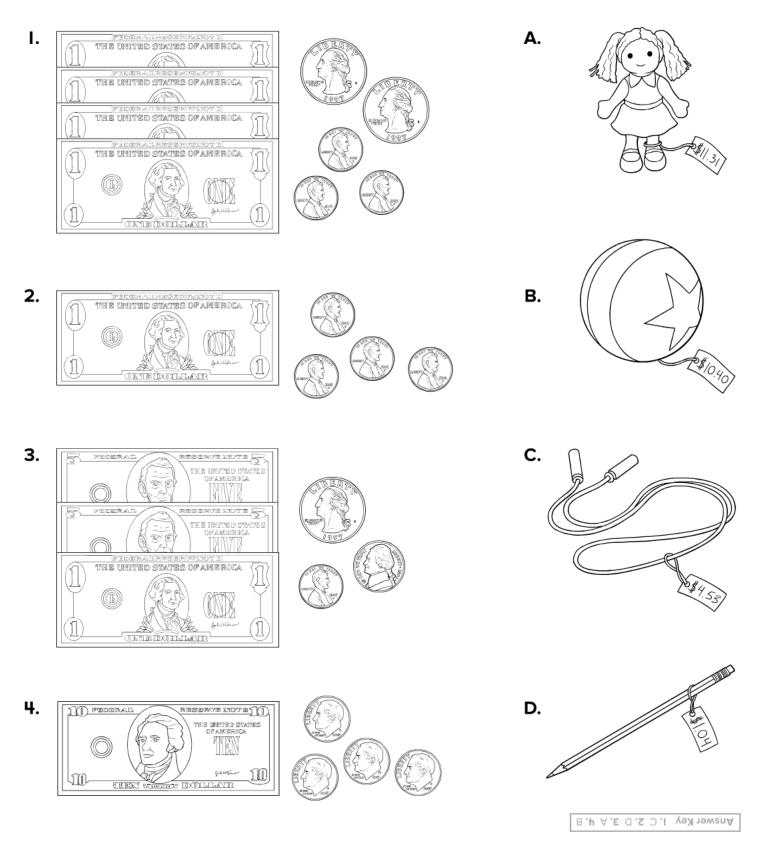
Matching Coins





© Age of Learning, Inc. All rights reserved. Do not remove or alter this legal notice. This ABCmouse.com printable may be reproduced for home or educational, noncommercial purposes only.

Read the prices shown on the price tags. Draw lines to the dollar bills and coins that match.





© Age of Learning, Inc. All rights reserved. Do not remove or alter this legal notice. This ABCmouse.com printable may be reproduced for home or educational, noncommercial purposes only.