


Look at the picture. Choose a word from each pair for each group of people. Write the words in the blanks. Then color the picture.






Look at the picture. Read the sentence. Underline words that begin with silent letters. Write each word in the chart below.



I. The knight kneels on knobby knees.

2. The gnat knows how to tie a knot.





3. The gnu wears a wreath around his neck.

4. The gnome writes to his friend, the wren.



kn-	wr-
knight	
	knight

Answer Key I. knight, kneels, knobby, knees 2. gnat, knobby, knees, knows wr-: wreath, writes, wren Chart: gn-: gnat, gnome, kn-: knight, kneels, knobby, knees, knows wr-: wreath, writes, wren



© Age of Learning, Inc. All rights reserved. Do not remove or alter this legal notice. This ABCmouse.com printable may be reproduced for home or educational, noncommercial purposes only.

Word Search

Words with ar, er, and or

Read a clue. Put the number of the clue next to the answer in the word box. Circle the word in the puzzle. The first one has been done for you.

			Clu	Jes					
2. A 3. She_	als are raise _lives and w hard. plants			 5. She feeds the 6. She gives to the pigs to drink. 7. She puts hay in the 8. The farmer lives withfamily. 					
_	Vord Box water works		barn farm	he co		farm horse			
е	j	W	ο	r	У	Т	С		
k	f	a	r	m	Ì	g	Ο		
U	Χ	t	k	d	h	е	r		
р	b	е	Χ	V	0	r	n		
f	a	r	m	е	r	р	d		
У	r	V	i	t	S	Ζ	b		
g	n	q	U	h	е	С	r		
	W	0	r	k	S	a	n		

Answer Key I. farm 2. farmer 3. works 4. corn 5. horses 6. water 7. barn 8. her




© Age of Learning, Inc. All rights reserved. Do not remove or alter this legal notice. This ABCmouse.com printable may be reproduced for home or educational, noncommercial purposes only.

Look at the picture. Choose some of the letters next to the picture to write the word.











k	0	р
S	С	†
υ	r	k
С	†	a
m	U	d
i	k	С
Ι	U	k
0	С	b
0		S
С	k	С



© Age of Learning, Inc. All rights reserved. Do not remove or alter this legal notice. This ABCmouse.com printable may be reproduced for home or educational, noncommercial purposes only.

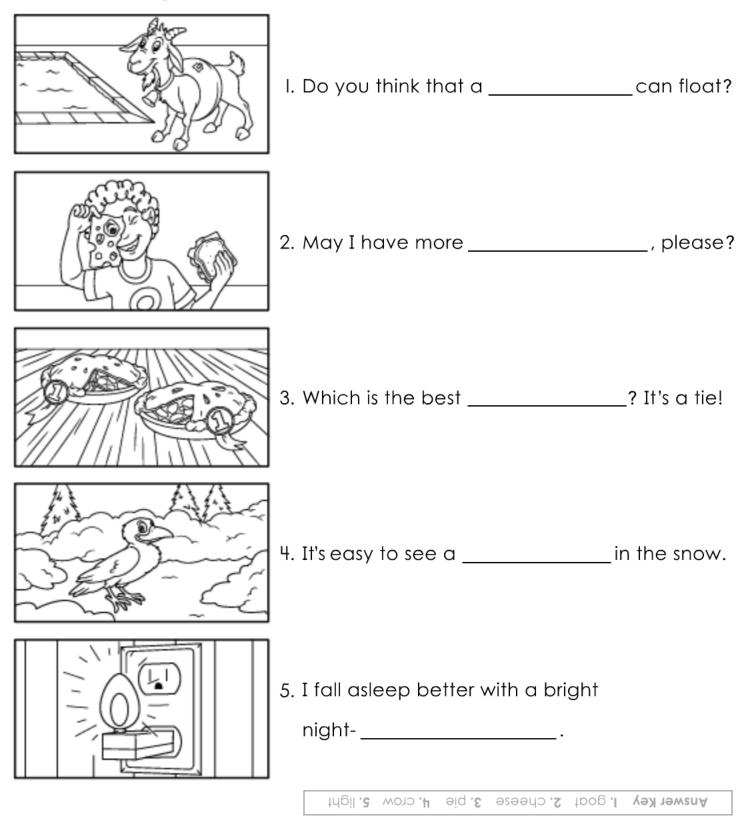
Look at the picture. Say the word. Circle the letters that begin the word. Then write the word.

	fe	ma	
Gent Bent	со	kυ	
	ma	pi	
	ha	ro	
	ha	wa	
A G S A	са	ре	
	pi	ba	
	lo	ра	



© Age of Learning, Inc. All rights reserved. Do not remove or alter this legal notice. This ABCmouse.com printable may be reproduced for home or educational, noncommercial purposes only.


Look at the picture. Read the sentence. Write the missing word. Hint: every missing word has a long vowel sound.





© Age of Learning, Inc. All rights reserved. Do not remove or alter this legal notice. This ABCmouse.com printable may be reproduced for home or educational, noncommercial purposes only.

Look at the picture. Read the sentence. Write the missing word to complete it.






© Age of Learning, Inc. All rights reserved. Do not remove or alter this legal notice. This ABCmouse.com printable may be reproduced for home or educational, noncommercial purposes only. Look at each picture and say the word. Circle the two letters that begin that word. Write those letters on the line, and then write the rest of the word.

	f١	bl	
	cl	рІ	
	рІ	cl	
	gl	bl	
and the second	gl	bl	
	f١	рІ	
	bl	cl	
	gl	f١	
	gl	bl	
	f١	рІ	



© Age of Learning, Inc. All rights reserved. Do not remove or alter this legal notice. This ABCmouse.com printable may be reproduced for home or educational, noncommercial purposes only.


Look at the picture. Read the sentence. Write the missing word that begins with *sn*. It rhymes with the underlined word.



ABCmouse.com[®]

© Age of Learning, Inc. All rights reserved. Do not remove or alter this legal notice. This ABCmouse.com printable may be reproduced for home or educational, noncommercial purposes only.

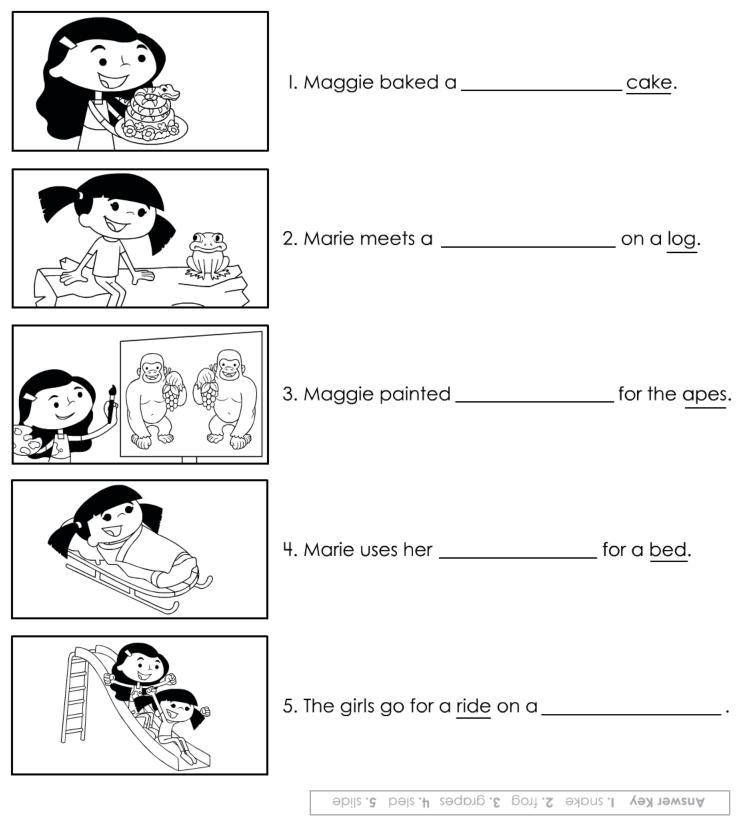
Look at the picture. Read the sentence. Write the missing word. Hint: The second letter of every missing word is *r*.





© Age of Learning, Inc. All rights reserved. Do not remove or alter this legal notice. This ABCmouse.com printable may be reproduced for home or educational, noncommercial purposes only.

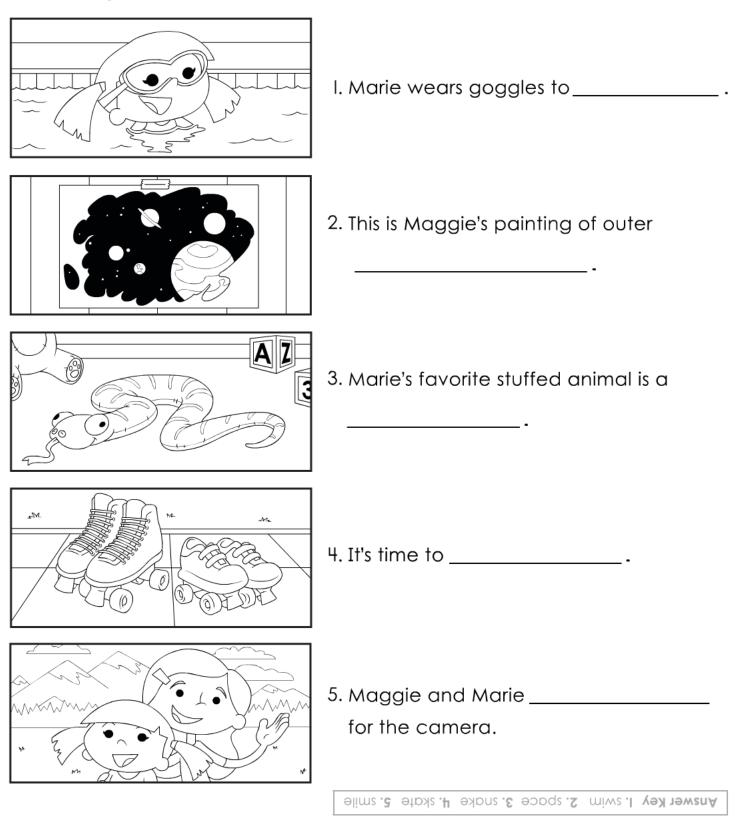
Look at the picture. Read the sentence. Write the missing word. It rhymes with the word that is underlined.





© Age of Learning, Inc. All rights reserved. Do not remove or alter this legal notice. This ABCmouse.com printable may be reproduced for home or educational, noncommercial purposes only.


Look at the picture. Read the sentence. Write the missing word. Hint: every missing word starts with the letter s.





© Age of Learning, Inc. All rights reserved. Do not remove or alter this legal notice. This ABCmouse.com printable may be reproduced for home or educational, noncommercial purposes only.

Look at the picture. Read the sentence. Write the missing word to complete it.





© Age of Learning, Inc. All rights reserved. Do not remove or alter this legal notice. This ABCmouse.com printable may be reproduced for home or educational, noncommercial purposes only.



Complete	the st	orv u	usina t	the r	nissina	word	parts.	Then	draw	and	color	a picture	about	the story.
Complete	1110 31	0, , 0	, sin g		inssnig	** OI G	paris	111011	anam	and	00101		00001	1110 5101 9.

-ole -ake -ine -one

Gabby called Max on the **teleph_____**.

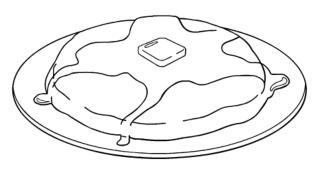
She invited him over for breakfast.

Gabby made them a giant **panc_____**.


After they ate, they went to the park.

Max saw a **tadp_____** in the pond.

Gabby and Max played in the **sunsh_____** all day.



Wuswer Key telephone, pancake, tadpole, sunshine





© Age of Learning, Inc. All rights reserved. Do not remove or alter this legal notice. This ABCmouse.com printable may be reproduced for home or educational, noncommercial purposes only.



Spelling Practice

Read each clue. Find the answer in the word box. Write the word in the puzzle.

Across

- 2. The birds flew_____the lake.
- 5. The _____ played in the sand.
- 6. There were _____ coins in the jar.

Down

- I. We went on a family trip to _____.
- 3. The big <u>had a surprise in it.</u>
- 4. The piano player has long _____.
- 7. The _____ rang loudly.
- 8. I met Sarah four _____ ago.

sixty	fingers	girls	Texas
above	alarm	years	box

8. 3. 5. 2. 6.


 Answer Key
 Across: 2. above 5. girls 6. sixty

 Down:
 Ι. Τexas 3. box 4. fingers 7. alarm 8. years

© Age of Learning, Inc. All rights reserved. Do not remove or alter this legal notice. This ABCmouse.com printable may be reproduced for home or educational, noncommercial purposes only.



Find It Silent Letters gn, kn, wr: A Knight's Tale



© Age of Learning, Inc. All rights reserved. Do not remove or alter this legal notice. This ABCmouse.com printable may be reproduced for home or educational, noncommercial purposes only.

Name_

Complete the story using the missing word parts. Then draw and color a picture about the story.

-ole -ake -ine -one

Gabby called Max on the **teleph_____**.

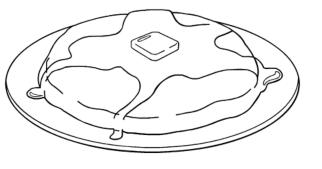
She invited him over for breakfast.

Gabby made them a giant **panc_____**.


After they ate, they went to the park.

Max saw a **tadp_____** in the pond.

Gabby and Max played in the **sunsh_____** all day.



Wuswer Key telephone, pancake, tadpole, sunshine





© Age of Learning, Inc. All rights reserved. Do not remove or alter this legal notice. This ABCmouse.com printable may be reproduced for home or educational, noncommercial purposes only.