


Coloring Page 4 Types of Sentences

Color the picture for each type of sentence.



© Age of Learning, Inc. All rights reserved. Do not remove or alter this legal notice. This ABCmouse.com printable may be reproduced for home or educational, noncommercial purposes only.

abcmouse.com/printables

compound sentences

Turn the compound sentence into two simple sentences. One has been done for you. Then draw a picture to show what is happening in the sentences.

Example

Compound sentence:

I got a new puppy, and I named her Ruffles.

Simple sentences:

- I. I got a new puppy.
- 2. I named her Ruffles.

Your turn!

Compound sentence:

King Grammar had many presents, but he only opened one.

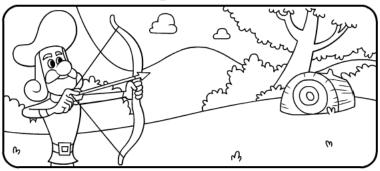
Simple sentences:

- l._____
- 2. _____

Language Arts Matching Types of Sentences: Grammar Kingdom


Look at the picture. Read the sentence. Put a punctuation mark at the end of it. Draw a line from the sentence to the words that describe it.

I. Will he hit the target



A. Telling Sentence

2. This is my favorite song in the whole world



3. Join me in this dance right now



4. King Grammar is writing a letter



ABC mouse.com®

© Age of Learning, Inc. All rights reserved. Do not remove or alter this legal notice. This ABCmouse.com printable may be reproduced for home or educational, noncommercial purposes only.

B. Exclaiming Sentence

C. Asking Sentence

D. Commanding Sentence

Answer Key I. ?, C 2. !, B 3. ., D 4.



Sentence Writing

Punctuation and Capitalization



Write each sentence correctly. Be sure to start the sentence with a capital letter and end with a ., ?, or !.

the dog runs

fred reads a book

did the girl walk

you did well, Anna



Sentence Writing

Punctuation: Search and Explore: The Golden Gate Bridge

Write the correct punctuation at the end of each sentence. Use a ., ?, or !.



The car is on the bridge

Can you see the water

Look at that big fish

The bridge is very long

Do you want to go for a ride




Choose the correct mark to put at the end of each sentence.

I. I want to get up at 7 o'clock	?
2. What time is it	?!
3. Is it time to eat lunch	?.
4. It is time to swim	?!
5. When can we play soccer	?!

Draw and color a picture for one of the sentences.



Punctuation



Read each sentence. Write a period, question mark, or exclamation point at the end. Color the picture.


ABCmouse.com[®]

© Age of Learning, Inc. All rights reserved. Do not remove or alter this legal notice. This ABCmouse.com printable may be reproduced for home or educational, noncommercial purposes only.

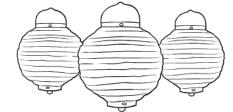
abcmouse.com/printables

Punctuation Commas in a Friendly Letter

Read the two letters. See where the commas are placed in the first letter. Put the commas where they are needed in the second letter.



ABCmouse.com[®]





- 1	
	Dear Isabel,
	We went to a Japanese festival
	in Little Tokyo this summer.
	We saw bonsai trees, drummers
	and glowing lanterns. I hope
	you can visit us in Los Angeles,
	California next year.
	Your cousins,
	Sofia and Misaki



September 19 2016

Dear Sofia and Misaki
I went to the festival too!
It was in Mexico City Mexico.
I saw dancers fireworks and
piñatas. I hope I can come
visit next summer!
Your cousin
Isabel





